



As hematology laboratories become increasingly automated the limitations of traditional staining methods become more and more clear.

Discover MCDh™ staining, a unique and innovative formulation of Romanowsky stains created by CellaVision – RAL Diagnostics.

In combination with the RAL Stainer, Kit RAL Stainer MCDh™ allows a reproducible and standardized staining for your lab. RAL Stainer is a standalone stainer, that is both compact and efficient. Smart reagent management systems enable labs to strictly follow lab procedures. RAL Stainer is the ideal flexible solution for laboratories to automate their staining of peripheral blood smears.

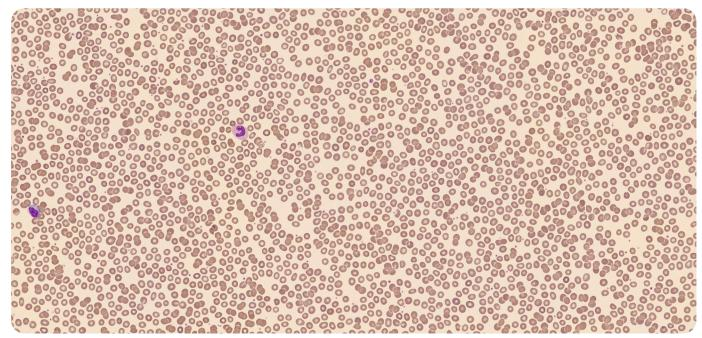
KEY FEATURES

Ready-to-use

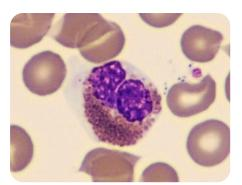
Fast

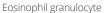
Safe

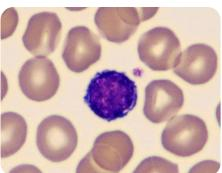
Digital quality



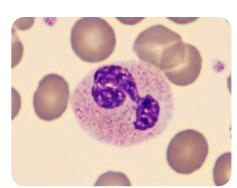
MCDh staining with RAL Stainer of peripheral blood smear from patient with normal CBC, analysis with DC-1 intrument







Lymphocyte



Neutrophil granulocyte

Kit RAL Stainer MCDh®

AVAILABLE KITS



Kit RAL Stainer MCDh™

MCDh 1

MCDh 2

MCDh 3 MCDh 4, concentrated REF.: 360200-0000

1 x 200 mL

2 x 200 mL

1 x 200 mL

1 x 1L

TECHNICAL SPECIFICATIONS

APPLICATION AREAS

Hematology

NUMBER OF TESTS

• 500 slides or 21 days

NUMBER OF BOTTLES

• 5 bottles

PRODUCT DESCRIPTION

- MCDh 1: Clear dark blue solution
- MCDh 2: Clear colourless solution REF.: 3135702A
- REF.: 3135703A
- MCDh 3: Clear dark blue solution REF.: 313560
- MCDh 4, concentrated: Clear colourless solution REF.: 313610

EQUIPMENT

· Works only with RAL Stainer